

T Level Technical Qualification in Healthcare Science

Occupational specialism assessment (OSA)

Assisting with Healthcare Science

Assignment 2

Mark scheme

v1.1: Additional sample material 21 November 2023 603/7083/X



T Level Technical Qualification in Healthcare Science Occupational specialism assessment (OSA)

Assisting with Healthcare Science

Mark scheme

Assignment 2

Contents

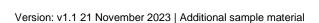
Introduction	
Marking guidelines	
General guidelines	
Guidelines for using extended response marking grids	
Indicative content	
Practical skills assessment	6
Task 1: assist with specimen collection and point of care test (POCT)	6
Task 2: carry out point of care test (POCT)	22
Mark allocation	34
Document information	35
Change History Record	31

Introduction

This mark scheme has been written by the assessment writer and refined, alongside the relevant questions, by a panel of subject experts through the external assessment writing process and at standardisation meetings.

The purpose of this mark scheme is to give you:

- · criteria of the observed skills expected from a student
- information on how individual marks are to be awarded
- the allocated performance outcomes and total mark for each task



Marking guidelines

The mark scheme for the practical assignment comprises of marking grids and indicative content.

The following marking grids should be used to assess students and award marks for their skills and underpinning knowledge. The indicative content included is for the practical assignment set for the specimen assessment series only.

To understand what is required to be awarded marks, students should have already been provided with a copy of the marking grids. The marking grids are published in the tutor guidance document which can be found within this document for each task.

Assessors are reminded that they should complete an observation record form to record descriptive information and evidence of the student's skills and knowledge demonstrated during the practical assignment. The student observation record form can be found within this document for each task.

General guidelines

You must apply the following marking guidelines to all marking undertaken throughout the observation. This is to ensure fairness to all students, who must receive the same treatment.

You must mark the first student in exactly the same way as you mark the last:

- the mark scheme must be referred to throughout the marking period and applied consistently, do not change your approach to marking once you have been standardised
- reward students positively giving credit for what they have shown, rather than what they might have omitted
- utilise the whole mark range and always award full marks when the response merits them
- be prepared to award 0 marks if the student's response has no creditworthy material
- do not credit irrelevant material that does not answer the question, no matter how impressive the response might be
- the marks awarded for each response should be clearly and legibly recorded in the grid on the front of the question paper
- if you are in any doubt about the application of the mark scheme, you must consult with your team leader or the chief examiner

Guidelines for using extended response marking grids

The marking grids for each task include a number of themes or criteria that students are assessed against. Each assessment criterion contributes, with equal weighting, to an overall holistic judgement of their performance.

The assessment criteria are broken down into (up to) 5 bands with a corresponding descriptor for each criterion. The descriptor for the band indicates the quality of a student's performance in that band. The band is the mark that should be awarded across the criterion, for example band 1 = 1-4 marks and band 4 = 13-16 marks. There is a total of 16 marks available for this part of the task.

When determining marks for a student performance, assessors should only consider the quality of the student's performance that has been observed. When determining a band/mark, assessors' decisions should be based on the overall quality of the student's performance in relation to the descriptors from that part of the task. If the

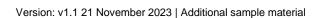
student's performance covers different aspects of different bands, assessors should use a best-fit approach to award the most appropriate band/mark.

Standardisation materials can be used to help assessors with determining a band/mark if they are unsure.

Assessors should start at the lowest band of the marking grid and move up until there is a match between the band descriptor and the student's performance.

Indicative content

Indicative content has been provided as a guide to help assessors understand what should be expected in a student's performance to allow for a marking judgement to be made. Assessors are reminded that indicative content is not an exhaustive list but aim to cover the main elements expected to be observed.



Practical skills assessment

This assessment requires students to complete the following tasks:

Task 1: assist with specimen collection and point of care test (POCT)

Task 2: carry out point of care test (POCT)

Brief

A 52 year old individual attends their walk-in clinic presenting with frequency of passing urine. They are obese and have type 2 diabetes that is managed through diet. The doctor requests a midstream urine sample for multi-dipstick testing by the healthcare science assistant. The urine should also be forwarded to the laboratory for culture and sensitivity testing to eliminate a urinary tract infection. Upon testing, the healthcare science assistant notices the glucose result is abnormal and informs the doctor. The doctor requests an immediate glucose point of care (POCT), which the healthcare science assistant arranges and performs on the patient.

You must carry out glucose level testing on the patient's urine sample and collect and prepare a second sample for further analysis by the laboratory team.

Task 1: assist with specimen collection and point of care test (POCT)

You must assist by carrying out the following stages:

- 1(a) Prepare for specimen collection.
- 1(b)(i) Complete urine specimen collection for glucose testing, to include:
- label and register patient samples
- 1(b)(ii) Complete a urine dipstick test for glucose. Prepare documentation and package a second sample for transport, dispatch to microbiology laboratory for testing.
- 1(c) Record and report the results (using the image provided by the assessor) and carry out post-examination cleaning and storage of equipment.

(58 marks)

Observation record form

Use to record descriptive information and evidence of student's skills during the practical assignment. Even though evidence of the quality of skills demonstrated should support decisions against the mark scheme, the notes should follow the flow of the tasks and how students are expected to complete them, rather than attempting to assign evidence against the criteria at this stage.

To be completed by the provider appointed assessor.

Area/objective The following areas/objectives can cover a broad range of skills or actions which should be considered when adding notes. The text below each area/objective is an example of what should be observed and is not exhaustive.	Comments identifying student's areas of strengths and weaknesses using thorough and precise notes that differentiate between a range of students' practical skills. This will be used to support accurate and consistent allocation of marks once all evidence had been generated.
Hand hygiene Describe how well the student prepares for and maintains hand hygiene to include techniques and any risks to hygiene.	
Infection control Describe how well the student prepares the equipment, resources and working environment, both before and after the test.	
Personal protective equipment (PPE) Describe how the student uses appropriate PPE.	
Preparation Describe how well the student collects appropriate equipment, such as different universal containers and urine dipsticks.	
Patient-centred care Describe how the student interacts with the patient, including confirming specific patient details.	

Patient comfort Describe how the student ensures the patient has access to toilet facilities and can communicate a full understanding of the process pre and post collection.	
Urine dipstick Describe how well the student carries out urine dipstick POCT.	
Prepare for transport Describe how the student labels and prepares specimens for transport.	
Recording/reporting Describe how the student updates the relevant logs.	

Task 1(a) – prepare for specimen collection

Band	Level descriptor
Band 4 (13–16 marks)	The student demonstrates excellent communication skills when demonstrating patient-centred care, proactively confirming patient details, discussing the test requirements with the patient, and asking the patient for consent at all relevant stages, with confident, clear and accurate delivery. The student's adherence to health and safety regulations when preparing for the examination is excellent , including the use of hygiene techniques and selecting appropriate PPE to a very high standard. The student demonstrates excellent understanding and skills when setting up the required equipment, including ensuring all relevant equipment and items related to the task are fit for use.
Band 3 (9–12 marks)	The student demonstrates very good communication skills when demonstrating patient-centred care, confirming patient details as necessary, providing some details of the test requirements, and asking the patient for consent at most of the relevant stages, with effective and clear delivery showing good understanding of the task. The student's adherence to health and safety regulations when preparing for the examination is good , including the use of hygiene techniques and selecting appropriate PPE to a high standard. The student demonstrates good understanding and skills when setting up the required equipment, including ensuring almost all the equipment and items relevant to the task are fit for use.
Band 2 (5–8 marks)	The student demonstrates reasonable communication skills when demonstrating patient-centred care, confirming patient details and asking the patient for consent with minimal or no prompting, with reasonable effectiveness and sufficient content delivered. The student's adherence to health and safety regulations when preparing for the examination is satisfactory , including the use of hygiene techniques and selecting appropriate PPE to a reasonable standard. The student demonstrates reasonable understanding and skills when setting up the required equipment and may require some support to ensure the necessary equipment and items are fit for use.

Band	Level descriptor
Band 1 (1–4 marks)	The student demonstrates some , but limited communication skills when demonstrating patient-centred care and needs prompting to consistently confirm patient details and seek consent. The student's adherence to health and safety regulations when preparing for the examination is basic , including the use of hygiene techniques and selecting appropriate PPE to a basic standard. The student demonstrates some limited understanding and skills when setting up the required equipment, including giving some, but limited attention to ensuring the equipment and items are fit for use, and requires support/prompting at times to select the appropriate items.
0	No evidence demonstrated or nothing worthy of credit.

Indicative content

The student should:

(Patient-centred care: confirmation)

- clearly ask the patient for their name and date of birth (DOB)
- double check that their details are correct on the patient record

(Infection control: PPE)

- put on PPE (donning) as per the latest guidelines
- wash hands prior to touching anything else
- ensure the following are available:
 - o sharps bin, clinical waste container/bin, disinfectant surface wipes, paper towels
- utilise the correct PPE, such as:
 - o applying an apron and securing

- o applying an appropriate face mask
- applying goggles/glasses, applying gloves

(Clinical practice: equipment setup)

- ensure the correct equipment is selected, including:
 - o urine sample container, universal urine container (white topped) and boric acid container (red topped)
 - o urine dipsticks
 - o paper towels to wipe off specimen excess and to rest sample on during the development time
 - timer
 - o disinfectant wipes to wipe surfaces after completion
- check the urine dipstick sticks are in date
- check the urine dipsticks were previously stored with the lid tightly in place
- discard dipstick/containers that are considered contaminated

(Patient-centred care: communication)

- · advise the patient a mid-stream sample is required
- explain to the patient where they will collect the specimen, for example, in the toilets
- explain to the patient how they will collect the specimen (via mid-stream) providing them the sample collection container
- confirm with the patient that they are comfortable to proceed

Task 1(b)(i) – complete urine specimen collection for glucose testing

Band	Level descriptor
Band 5 (17–20 marks)	The student demonstrates excellent levels of clinical practice skills, accurately and confidently collecting the specimen using highly appropriate techniques and equipment and carrying out a visual inspection effectively and at the right time. Skills are highly competent, accurate and confidently delivered with a high level of attention to detail, communicating effectively with the patient throughout, and ensuring that there is sufficient sample for the task, and that the sample is transferred to the correct specimen container correctly.
	The student's adherence to health and safety regulations throughout the examination is excellent , using infection control equipment to a highly proficient standard, at the correct time and following the correct process. The student confidently and efficiently records results, which are accurate and relevant to the task.
Band 4 (13–16	The student demonstrates very good levels of clinical practice skills, accurately collecting the specimen using appropriate techniques and equipment, and carrying out a visual inspection effectively.
marks)	Skills are competent and confident, and delivered with a good level of attention to detail, communicating effectively with the patient throughout, and ensuring that there is sufficient sample for the task, and that some of the sample is transferred to the correct specimen container correctly. The student's adherence to health and safety regulations throughout the examination is very high , using infection control equipment to a very good standard, at the correct time and following the correct process.
	The student demonstrates capable reporting skills when accurately recording results.

Band	Level descriptor
Band 3 (9–12 marks)	The student demonstrates good levels of clinical practice skills, accurately collecting the specimen using appropriate equipment and techniques, and carrying out a visual inspection.
	Skills are delivered with a good level of competence, and reasonable attention to detail, with overall performance that is good, and includes some communication with the patient. They ensure that there is sufficient sample for the task and transfer some of the sample to the correct specimen container.
	The student's adherence to health and safety regulations throughout the examination is good , using infection control equipment to a good standard, almost always at the correct time and mostly following the correct process.
	The student demonstrates good reporting skills when accurately recording results.
Band 2 (5–8 marks)	The student demonstrates reasonable levels of clinical practice skills, generally accurately collecting the specimen using appropriate equipment and techniques and carrying out a visual inspection.
	There is reasonable attention to detail, with reasonable performance of the task, ensuring that there is sufficient sample for the task, and some of the sample is transferred to the correct specimen container, although this may require some minimal support.
	The student's adherence to health and safety regulations throughout the examination is satisfactory , using infection control equipment to a reasonable standard, generally at the correct time and following the correct process.
	The student demonstrates reasonable reporting skills.
Band 1 (1–4 marks)	The student demonstrates basic levels of clinical practice skills, including when collecting and visually inspecting the collected specimen, and may require some prompting.
	The student's adherence to health and safety regulations throughout the examination is limited , using infection control equipment to a basic or limited extent, sometimes at the correct time and sometimes following the correct process.
	The student requires prompting to record the results that are limited in accuracy, demonstrating basic reporting skills.
0	No evidence demonstrated or nothing worthy of credit.

Indicative content

The student should:

(Clinical practice: specimen collected)

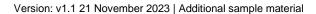
- ensure there is sufficient sample collected
- perform a visual inspection of the sample to ensure accurate recording
- observe for any abnormalities within the visual inspection
- ensure they have the correct sample tube to transfer the sample into

(Infection control: PPE and hygiene)

- ensure the correct urine dipstick equipment is available
- ensure that clinical waste bin is positioned correctly for easy disposal of clinical waste
- ensure the appropriate wipes are available

(Management of information and data)

- detail the colour and clarity of the specimen, noting if there is a specific odour coming from the sample
- record the date and time
- record their signature



Task 1(b)(ii) – complete a urine dipstick test for glucose and prepare another sample for laboratory testing

Band	Level descriptor
Band 4 (13–16 marks)	The student demonstrates excellent understanding and skills when carrying out the POCT, that are sustained when processing the sample, including when labelling and transferring the sample.
	The student performs relevant tests highly accurately and in a timely manner. There is excellent attention to detail when setting timers and interpreting results. They are aware that they need to record the test results from urine taken mid-stream, and they are confident in both the skills required of the test and the interpretation of results. There is evidence of excellent technique. Excellent care is taken not to cross contaminate.
	The student demonstrates highly effective, clear and confident communication skills when discussing the examination with a senior colleague.
	The student acquires and records data and/or information that is highly effective, timely and accurate, when recording results during the examination.
	The student is confident about the different pathology departments and selects the correct request form, with details completed accurately.
	The sample is confidently transferred to the correct container and labelled accuratel y with the complete and correct patient details.
Band 3 (9–12 marks)	The student demonstrates very good understanding and skills when carrying out the POCT, that are largely sustained when processing the sample, including when labelling and transferring the sample.
	The student performs relevant tests in an accurate and timely manner. There is good attention to detail when performing the task and interpreting the results. They understand that collecting the sample at different times may provide limited results or inaccuracies. They demonstrate effective practical skills when carrying out the test and interpreting the results. Good care is taken not to cross contaminate.
	The student demonstrates effective communication skills when discussing the examination with a senior colleague.
	The student acquires and records data and/or information that is effective and accurate , when recording results during the examination.
	The student is familiar with the different pathology departments and selects the correct request form. The details are completed on the request form. The sample is transferred to the correct container and labelled appropriately with the patient details.

Band	Level descriptor
Band 2 (5–8 marks)	The student demonstrates reasonable understanding and skills when carrying out the POCT, that are partially sustained when processing the sample, including when labelling and transferring the sample.
	The student performs relevant tests reasonably . There is some attention to detail when performing the task and interpreting the results. They have some reasonable understanding about when to collect the sample and interpreting results. There is some attention to detail in their technique. Reasonable care is taken not to cross contaminate.
	The student demonstrates reasonably effective communication skills when discussing the examination with a senior colleague.
	The student acquires and records data and/or information that is reasonably effective and accurate, when recording results during the examination.
	The student has reasonable understanding of the different pathology departments and selects the correct request form. Some of the details are completed on the request form. The sample is transferred to the correct container and labelled reasonably .
Band 1 (1–4 marks)	The student demonstrates basic understanding and skills when carrying out the POCT, that are only sometimes sustained when processing the sample, including when labelling and transferring the sample.
(mane)	The student demonstrates basic understanding and skills when performing relevant tests. There is limited attention to detail when performing the task and interpreting the results. There is limited knowledge shown in their technique, when to take the sample and interpreting the results. Some or limited care is taken not to cross contaminate.
	The student demonstrates basic communication skills when discussing the examination with a senior colleague.
	The student acquires and records data and/or information that is basic and accurate , when recording results during the examination.
	The student has a basic understanding of the different pathology departments. Some of the details are completed on the request form although there may be inaccuracies . The sample is transferred to a container with some attempt at correct labelling.
0	No evidence demonstrated or nothing worthy of credit.

Indicative content:

The student should:

(Clinical practice: urine POCT)

- label the white-topped universal container with patient details
- ensure there is sufficient sample collected
- perform a visual inspection of the sample to ensure accurate recording
- observe for any abnormalities within the visual inspection
- dip the dipstick ensuring all the pads are immersed
- wipe off strip excess
- time/record the duration of the urine dipstick test
- repeat test if required

(Management of information and data)

- · record urine dipstick results and patient details accurately
- record colour, clarity and any additional details of the sample they feel is necessary (such as sweet-smelling odour)

(Infection control: PPE and hygiene)

- · ensure the correct urine dipstick equipment is available
- ensure that clinical waste is positioned correctly for easy disposal of clinical waste
- ensure the appropriate wipes are available

(Confirmation: further testing)

- understand the purpose of additional testing
- understand why a red-topped tube is suitable for microbiology tests and unsuitable for dipstick tests
- transfer the urine sample to a red-topped tube

- label the red-topped tube with patient details
- complete the transfer of sample form with request for testing for kidney infections and bacterial culture growth if required



Task 1(c) – record and report the results and carry out post-examination cleaning and storage of equipment

Band	Level descriptor	
Band 3	The student displays high levels of awareness and very good practice when following infection control measures.	
(5–6 marks)	The student removes and disposes of their PPE effectively and appropriately. Attention is paid to the order in which the PPE is removed, and good hand hygiene is shown.	
	The student demonstrates high levels of knowledge and excellent practice when safely disposing of consumables as well as demonstrating high levels of understanding when processing the specimen.	
	The student disposes of consumables and waste in an appropriate and timely way throughout the task.	
	The student demonstrates very good communication skills with the patient when concluding the examination.	
Band 2	The student displays good levels of awareness and practice when following infection control measures.	
(3–4 marks) The student removes and disposes of their PPE in an acceptable way, following infection control measures and good hand hygiene.		
	The student demonstrates good levels of knowledge and good practice when safely disposing of consumables as well as demonstrating good levels understanding when processing the specimen.	
	The student demonstrates good communication skills with the patient when concluding the examination.	
Band 1	The student displays basic awareness and limited standards of practice when following infection control measures.	
(1–2 marks)	The student removes and disposes of their PPE in an acceptable way and follows infection control measures and hand hygiene to an acceptable standard, but this may require prompting.	
	The student required prompting in demonstrating the safe disposal of consumables and demonstrated basic levels of understanding when processing the specimen.	
	The student demonstrates basic levels of communication skills with the patient, requiring some support.	

Ban	nd	Level descriptor
0		No evidence demonstrated or nothing worthy of credit.

Indicative content

The student should:

(Infection control)

- remove PPE (doffing) as per the latest guidelines
- dispose of PPE in the correct order
- · ensure worktops are decontaminated
- maintain hand hygiene
- · dispose of clinical waste in the correct area

(Management of information and data)

- add dipstick results onto the microbiology request form
- complete patient details on clinical form
- attach sample to the request form
- include further details, such as a signature, to ensure there is traceability
- include date and time in the patient record

(Patient-centred care)

- inform the patient of next steps, to include specimen being sent to microbiology
- inform the patient as to who will contact them next
- inform the patient if they need to do anything further

• confirm patient is comfortable and conclude the examination

Task 2: carry out point of care test (POCT)

Brief

The doctor has additionally requested that the patient be issued with a glucose meter so that they can track their blood glucose levels and keep a record of these in a logbook.

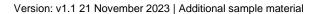
Task

You must demonstrate how to carry out glucose level testing on the patient's blood sample using a finger prick collection method and glucose meter. You must also demonstrate how to record the results and explain to the patient the need to regularly test and record all tests for their blood glucose levels.

You must assist by carrying out the following stages:

- 2(a) Prepare for finger prick blood glucose test, including explaining the procedure to the patient.
- 2(b) Carry out the finger prick blood glucose test.
- 2(c) Record and report the results and carry out post-examination cleaning and storage of equipment.

(42 marks)



Observation record form

Used to record descriptive information and evidence of student's skills during the practical assignment. Even though evidence of the quality of skills demonstrated should support decisions against the mark scheme, the notes should follow the flow of the tasks and how students are expected to complete them, rather than attempting to assign evidence against the criteria at this stage.

To be completed by the provider appointed assessor

Area/objective The following areas/objectives can cover a broad range of skills or actions which should be considered when adding notes. The text below each area/objective is an example of what should be observed and is not exhaustive.	Comments identifying the student's areas of strengths and weaknesses using thorough and precise notes that differentiate between a range of students' practical skills are required. This will be used to support accurate and consistent allocation of marks once all evidence has been generated.
Hand hygiene Describe how well the student prepares for and maintains hand hygiene to include techniques and any risks to hygiene.	
Infection control Describe how well the student prepares the equipment, resources and working environment.	
Preparation Describe how well the student collects appropriate equipment.	
PPE Describe how the student uses appropriate PPE.	
Patient-centred care Describe how the student interacts with the patient, including confirming specific patient details.	
Patient comfort Describe how the student makes adjustments to ensure the patient is comfortable.	

Blood glucose test Describe how the student carries out the finger prick POCT test for blood glucose levels.	
Recording/reporting Describe how the student updates the relevant logs.	



Task 2(a) – prepare for a finger prick blood glucose test, including explaining the procedure to the patient

Band	Level descriptor
Band 4 (13–16 marks)	The student communicates very well and confidently with the patient, demonstrating excellent patient-centred care. They accurately confirm patient details and gain consent before proceeding.
	The student's adherence to health and safety regulations when preparing for the examination is excellent . They proceed to wash their hands before selecting the correct PPE, applying the PPE, and the PPE is used in the correct order. Their use of appropriate PPE is performed to a very high standard.
	The student selects, sets up and inspects the equipment in a highly confident and effective way. They are knowledgeable about the requirements of the task and can therefore select the correct equipment with ease. They pay attention to detail in the SOP and check that the equipment is suitable and fit for purpose by performing a calibration and quality control check. The results of these, and all the relevant details, are recorded accurately.
Band 3	The student communicates well with the patient and demonstrates suitable patient-centred care by confirming patient details and gaining consent.
(9–12 marks)	The student's adherence to health and safety regulations when preparing for the examination is good . They wash their hands suitably before selecting and applying PPE. Their use of PPE is carried out to a high standard.
	The student selects and sets up the equipment well . They ensure the correct equipment is selected and is suitable for use. They perform a calibration and quality control check correctly and record the results accurately.
Band 2 (5–8 marks)	The student communicates reasonably well with the patient and shows reasonable communication skills. They confirm the correct patient details and gain consent before proceeding.
(c c mante)	The student's adherence to health and safety regulations when preparing for the examination is satisfactory . Their hand hygiene technique is adequate, they select and apply their PPE to a reasonable standard.
	The student demonstrates a sufficient understanding when setting up the required equipment with limited or minimal support to ensure the equipment and items are fit for use. They perform a calibration and quality check but require some support in this task. The results are recorded.

Band	Level descriptor
Band 1 (1–4 marks)	The student demonstrates some , but limited communication skills when demonstrating patient-centred care, including when confirming patient details and gaining consent.
	The student's adherence to health and safety regulations when preparing for the examination is limited , including the use of hygiene techniques and selecting appropriate PPE to a basic standard.
	The student demonstrates a basic understanding when setting up the required equipment, including giving limited attention to ensuring the equipment and items are fit for use, and requires support/prompting .
	The student performs the calibration and quality check with guidance and support. They record the results.
0	No evidence demonstrated or nothing worthy of credit.

Indicative content

The student should:

(Infection control: PPE)

- put on PPE (donning) as per the latest guidelines
- · wash hands prior to touching anything else
- ensure the following are available:
 - o sharps bin, clinical waste container/bin, disinfectant surface wipes, paper towels, alcohol wipes, cotton wool
- utilise the correct PPE, such as:
 - o applying an apron and securing
 - o applying an appropriate face mask
 - o applying goggle/glasses, applying gloves

(Patient-centred care: confirm details)

T Level Technical Qualification in Healthcare Science (603/7083/X), OSA Assisting with Healthcare Science, Assignment 2 Mark scheme

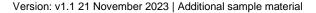
- clearly ask the patient for their name and date of birth (DOB)
- check their details are correct on the patient details form
- check if the patient has a preferred finger prior to applying the prosthetic (lance)
- confirm patient consent

(Clinical practice: equipment set up)

- ensure correct equipment selected including:
 - o working instructions or standard operating procedure (SOP) for the glucose meter
 - o quality control solution x 2 (high and low) if necessary for calibration of the glucose meter
 - o quality control record book to confirm glucose meter is viable for sample testing
 - lancet
 - o sharps bin
 - o cotton wool to be used where necessary such as post-sample collection
 - o alcohol wipes or equivalent to clean the finger prior to collecting the sample
- gather the appropriate strips, and check that they are in-date
- select a suitable lancet (appropriate depth)

(Scientific practice: equipment preparation)

- check the glucose meter is in calibration
- · ensure the glucose meter is quality controlled as per SOP
- ensure the glucose meter QC results are accurately recorded (if necessary)



Task 2(b) – carry out the finger prick blood glucose test

Band	Level descriptor
Band 5 (17–20 marks)	The student demonstrates excellent understanding and skills when preparing the patient for the POCT that are sustained throughout. They communicate with the patient throughout, ensuring their hands are warm and suitably cleaned with alcohol wipes or a suitable equivalent. They appear confident and knowledgeable and discuss with the patient whether they have a preference for which finger is used.
	The student demonstrates excellent ability when following the POCT SOP, with no omissions made when extracting the sample and analysing it. The student's adherence to health and safety regulations throughout the examination is excellent , including their use of infection control equipment, to a highly proficient standard by disposing of contaminated waste in an appropriate and timely manner. The student demonstrates highly effective communication skills when demonstrating patient-centred care by explaining the details of the procedure and involving the patient in the process and ensuring their comfort at all times.
Band 4 (13–16 marks)	The student demonstrates very good understanding and skills when preparing the patient for the POCT that are largely sustained throughout. They communicate with the patient and ensure their hands are warm and adequately cleaned using an appropriate method. The student demonstrates a very good ability when following the POCT SOP, with minimal omissions made when extracting the sample and analysing it. The student's adherence to health and safety regulations throughout the examination is very good , including their use of infection control equipment, to a proficient standard by disposing of contaminated waste in an appropriate manner. The student demonstrates effective communication skills when demonstrating patient-centred care by explaining the details of the procedure and ensuring the patient's comfort.

Band	Level descriptor
Band 3	The student demonstrates good understanding and skills when preparing the patient for the POCT that are partially sustained during the task.
(9–12 marks)	The student demonstrates good ability when following the POCT SOP.
	The student's adherence to health and safety regulations throughout the examination is good , including their use of infection control equipment, to a good standard.
	The student demonstrates good communication skills when demonstrating patient-centred care, including when explaining the details of the procedure to the patient.
Band 2	The student demonstrates reasonably sufficient understanding and skills when preparing the patient for the POCT.
(5–8 marks)	The student demonstrates reasonable ability when following the POCT SOP, with some omissions made when extracting and analysing the sample.
	The student's adherence to health and safety regulations throughout the examination is satisfactory , including their use of infection control equipment, and disposal of contaminated waste is done to a reasonable standard.
	The student demonstrates reasonable communication skills when demonstrating patient-centred care, including when explaining the details of the procedure.
Band 1 (1–4 marks)	The student demonstrates basic understanding and skills when preparing the patient for the POCT and may require support when preparing the patient or puncture site.
(1 mano)	The student demonstrates a basic ability when following the POCT SOP, with omissions made and some support required when extracting the sample.
	The student's adherence to health and safety regulations throughout the examination is limited , including their use of infection control equipment and disposal of contaminated waste is done to a basic standard.
	The student demonstrates some but limited communication skills when demonstrating patient-centred care, including when explaining the details of the procedure.
0	No evidence demonstrated or nothing worthy of credit.

T Level Technical Qualification in Healthcare Science (603/7083/X), OSA Assisting with Healthcare Science, Assignment 2 Mark scheme

Indicative content

The student should:

(POCT preparation)

- confirm that the patient's hands are warm
- give advice to the patient if hands require warming
- confirm the finger to be punctured
- the puncture site is cleaned and dried as per SOP
- select a puncture site that will cause the least discomfort to the patient (for example, not on the centre of the fingertip or in the area of a blood vessel)

(Sample)

Either:

direct the patient to wash their hands to reduce the risk of infection and then lance

Or

· wipe the finger with an alcohol wipe and use the first drop

Do not penalise the student if they wipe away the first drop of blood (simulated liquid) from the prosthetic. Also:

- · avoid squeezing at the puncture site
- · direct the patient appropriately if more blood is required
- be aware of causing errors such as 'milking' the site

(POCT SOP)

- follow the SOP/working instructions to perform the quality control test if necessary and also to do sample analysis
- identify any deviation from the correct process and repeat the test if required, or if they have concerns about the accuracy of the result

(Patient-centred care)

- confirm with the patient that they are aware of the procedure
- · confirm with the patient they are happy to proceed with the test
- ensure the patient understands the need to take the test themselves at home

T Level Technical Qualification in Healthcare Science (603/7083/X), OSA Assisting with Healthcare Science, Assignment 2 Mark scheme

(Infection control)

- dispose of the contaminated sharp immediately and correctly
- dispose of the contaminated strip immediately and correctly
- dispose of any contaminated cotton wool immediately and correctly



Task 2(c) – record and report the results and carry out post-examination cleaning and storage of equipment

Band	Level descriptor
Band 3 (5–6 marks)	The student communicates confidently and to a high level with the patient when concluding the examination, thanking the patient for their time and explaining the test is complete. The student demonstrates accurate reporting skills when recording results in the patient's record ensuring all data is included (date, time, name of test, result, correct units and their initials). The student displays high levels of awareness and very good practice when following infection control measures and waste procedures.
Band 2 (3–4 marks)	The student communicates well with the patient when concluding the examination. The student demonstrates good reporting skills when recording results. The student displays good levels of awareness and practice when following infection control measures.
Band 1 (1–2 marks)	The student demonstrates basic levels of communication skills with the patient, requiring some support. The student demonstrates basic reporting skills when recording results. The student displays basic awareness and standards of practice when following infection control measures.
0	No evidence demonstrated or nothing worthy of credit.

Indicative content:

The student should:

(Patient-centred care)

- apply appropriate pressure on the puncture site with a cotton wool ball
- clearly ask the patient to hold the cotton wool ball for an appropriate time

T Level Technical Qualification in Healthcare Science (603/7083/X), OSA Assisting with Healthcare Science, Assignment 2 Mark scheme

- observe the patient during this time to confirm no adverse effects of the procedure
- remove the cotton wool ball before the patient leaves and provide a small plaster if necessary

(Management of information and data)

- · correctly show the patient how to record the correct results
- ensure the patient understand the need to record the results of the blood glucose test
- · record date and time
- record test details including results and correct units
- use correct terminology for POCT glucose test (abbreviations, such as BM test or glucose test, are not appropriate as can lead to confusion)
- signs with initials
- confirm the next steps to the patient with the results and their referral back to their GP for further discussion
- understand when it would be appropriate to follow the test with a ketone test during a different appointment

(Infection control)

- dispose of PPE in the correct order (doffing)
- · ensure worktops are decontaminated
- maintain hand hygiene

Mark allocation

Task	Number of marks available:
Task 1: assist with specimen collection and point of care test (POCT)	58
Task 2: carry out point of care test (POCT)	42
Total marks	100



Document information

Copyright in this document belongs to, and is used under licence from, the Institute for Apprenticeships and Technical Education, © 2023.

'T-LEVELS' is a registered trade mark of the Department for Education.

'T Level' is a registered trade mark of the Institute for Apprenticeships and Technical Education.

The T Level Technical Qualification is a qualification approved and managed by the Institute for Apprenticeships and Technical Education. NCFE is currently authorised by the Institute to develop and deliver the T Level Technical Qualification in Healthcare Science.

'Institute for Apprenticeships & Technical Education' and logo are registered trade marks of the Institute for Apprenticeships and Technical Education.

Owner: Head of Assessment Design

Change History Record

Version	Description of change	Approval	Date of issue
v1.0	Additional sample material		01 September 2023
v1.1	Sample added as a watermark	November 2023	21 November 2023

