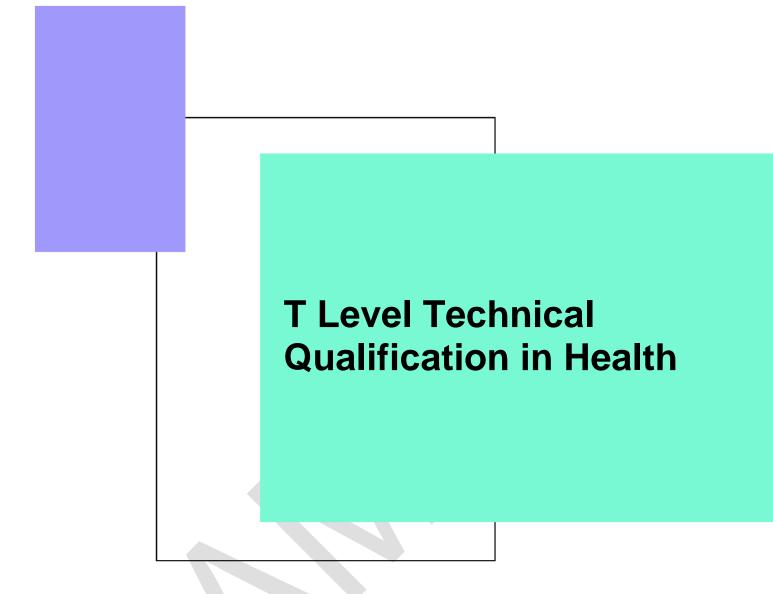


Institute for Apprenticeships & Technical Education



Occupational specialism assessment (OSA)

# Supporting the Adult Nursing Team

Assignment 2 – Practical activities part 2

Assignment brief

v1.1: Additional sample material 20 November 2023 603/7066/X



## T Level Technical Qualification in Health Occupational specialism assessment (OSA)

# Supporting the Adult Nursing Team

### Assignment brief

Assignment 2

Practical activities part 2

# Contents

Assignment brief cover sheet	3
Practical activity scenario 1	5
Item A: admission paper care plan	7
Item B: daily care notes	8
Item C: Malnutrition screening tool	9
Practical activity scenario 2	10
Item D: patient's notes	12
Item E: photograph of patient's psoriasis	13
Item F: body map	14
Practical activity scenario 3	15
Item G: daily care notes	17
Item H: moving and handling risk assessment	18
Practical activity scenario 4	
Document information	20
Change History Record	20

# Assignment brief cover sheet

This assessment is for the following occupational specialism:

Supporting the Adult Nursing Team.

#### Date

Sample assessment materials.

#### Time allowed

1 hour 30 minutes.

#### Paper number

Sample assessment material.

### **Materials**

For this assessment you must have a black or blue ball-point pen.

### **Student instructions**

This assessment requires you to demonstrate the 4 practical activities scenarios contained within this booklet.

The practical activity scenarios within this booklet have been set up at different stations, you will move between these stations during the assessment.

You have up to 5 minutes when you get to a station to prepare for the practical activity scenario, you should use this time to carefully read each practical activity scenario, including any supporting information and familiarise yourself with the station.

You will have a maximum amount of time to complete the practical activity scenario, the time available is written at the beginning of each practical activity scenario, if you go over this time you will be asked by the assessor to move on to the next station.

Fill in the boxes at the top of the next page.

### **Student information**

The marks available for each practical activity scenario are shown in brackets.

The marks for this assessment are broken down into scenario specific skills and underpinning skills.

16 marks are available for scenario specific skills, you will be awarded a scenario specific skills mark for your performance in each practical activity scenario you demonstrate.

12 marks are available for underpinning skills, you will be awarded an underpinning skills mark for your performance across the practical activity scenarios you demonstrate.

The maximum mark for this assessment is 76.

### Submission form

Please complete the details below clearly and in BLOCK CAPITALS.

Student name	
Provider name	

Student number		Provider number		
----------------	--	-----------------	--	--

This practical activity scenario requires you to:

OPA5: Support risk assessments for adults and escalate findings.

You have up to 5 minutes to carefully read through the following scenario and familiarise yourself with the station.

The total amount of time available for this practical activity scenario, including the 5 minutes reading time, is 20 minutes.

#### Brief

An 87-year-old female was admitted to her local care home following concerns of self-neglect. An assessment was completed as part of her admission to the care home, which included calculating her body mass index (BMI). Since admission four weeks ago she has expressed that her appetite has decreased further and there are concerns that she is losing more weight.

The senior care worker has asked you to help them to address the weight loss concern.

#### Task

Take the individual's height and weight and use this information to calculate their BMI. Record on the daily care notes (Item B). Using information from the admission paper care plan (Item A) and your record of her current weight/BMI, complete the malnutrition screening tool (MST) (Item C) with the individual, to score their risk of malnutrition.

Provide a written plan of care for the individual, using the information above.

Update all actions taken on the daily care notes (Item B).

[16 marks]

Plus marks for underpinning skills – person-centred care and service frameworks, communication and health and safety.

### Supporting information

This practical activity scenario involves role play. A member of staff will play the role of the individual. The individual should be sat in a chair with the student sat in the adjacent chair at the start of the assessment.

#### Resources

You will be provided with the individual's admission paper care plan (Item A), daily care notes (Item B) and the malnutrition screening tool (MST) (Item C).

#### Equipment

You have access to the following equipment:

- two chairs
- measuring tape
- weighing scale
- handwashing equipment

• calculator

### Performance outcomes (POs)

This practical activity scenario assesses:

OPA5: Support risk assessments for adults and escalate findings.

# Item A: admission paper care plan

Name	Individual
Date of birth	22/01/1936
Home address	Small Flat Modern City
Next of kin	Alone
Name of GP	Dr Sharif
Social history	Widowed
Occupation	Retired
Smoking	Previous smoker
Alcohol	None
Exercise	Sedentary lifestyle
Diet	Poor. Admits has been skipping meals due to lack of appetite. Individual enjoys sweet food and favourite foods are desserts, chocolate and having biscuits with her warm drinks.
Children	2 daughters – live away
Medical history	Previous hip replacement
Mental health status	Can be forgetful
Medication	N/A
Allergies	N/A
Additional information	Individual admitted due to self-neglect at home Able to mobilise independently No communication issues known Weight on admittance: 48kg BMI on admittance: 18.7

# Item B: daily care notes

	Daily Log Patient: Individual DOB: 22/01/1936		
Date	Time	Actions taken	Signatures

## Item C: Malnutrition screening tool

# STEP 1 QUESTION A & QUESTION B



#### STEP 2 TOTAL MST SCORE

Add Weight Loss & Appetite Scores

Total MST Score:

MST Score 2 or more = Patient i

#### STEP 3 MANAGEMENT PLAN

Score 0-1: Monitor weight and re-screen weekly or in line with local policy.

Score 2 or more: Monitor nutritional intake, use strategies to improve nutritional intake and refer to dietitian or implement local policy.

#### Approximate Weight Conversion Chart

Kilograms	Pounds	Score
1–5 kg	2-11 lbs	1
6–10 kg	12-22 lbs	2
11–15kg	23-33 lbs	3
>15 kg	> 33 lbs	4

This practical activity scenario requires you to:

OPA8: Undertake and record interventions to treat and prevent skin conditions.

You have up to 5 minutes to carefully read through the following scenario and familiarise yourself with the station.

The total amount of time available for this practical activity scenario, including the 5 minutes reading time, is 20 minutes.

### Brief

A 30-year-old individual has attended his local general practice (GP) to discuss worsening symptoms of his psoriasis. He previously was prescribed steroid cream but did not finish using the treatment.

The GP has undertaken a skin integrity assessment and has noted that the skin on the areas affected is raised, dry, irritated, and red with a silvery white scale. The patient has communicated that the areas are very itchy.

The GP has asked you to support in recording the skin assessment and discussing care and treatment with the individual.

### Task

Using the information in the brief and the photograph of the patient's psoriasis (Item E), complete the body map (Item F) with all relevant information.

Carry out a discussion with the patient about the care and treatment of their skin condition. Using information from the patient's notes (Item D) provide guidance about any lifestyle changes the patient can make to help reduce symptoms.

[16 marks]

Plus marks for underpinning skills – person-centred care and service frameworks, communication and health and safety.

### **Supporting information**

This practical activity scenario involves role play. A member of staff will play the role of the patient. The patient should be sat in a chair with the student sat in the adjacent chair at the start of the assessment.

### Resources

You will be provided with the patient's notes (Item D), a photograph of the patient's psoriasis (Item E) and a blank body map (Item F)

#### Equipment

You have access to the following equipment:

- two chairs
- table with resources for the assessment on

### Performance outcomes (POs)

This practical activity scenario assesses:

OPA8: Undertake and record interventions to treat and prevent skin conditions.

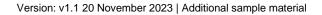
Version: v1.1 20 November 2023 | Additional sample material

# Item D: patient's notes

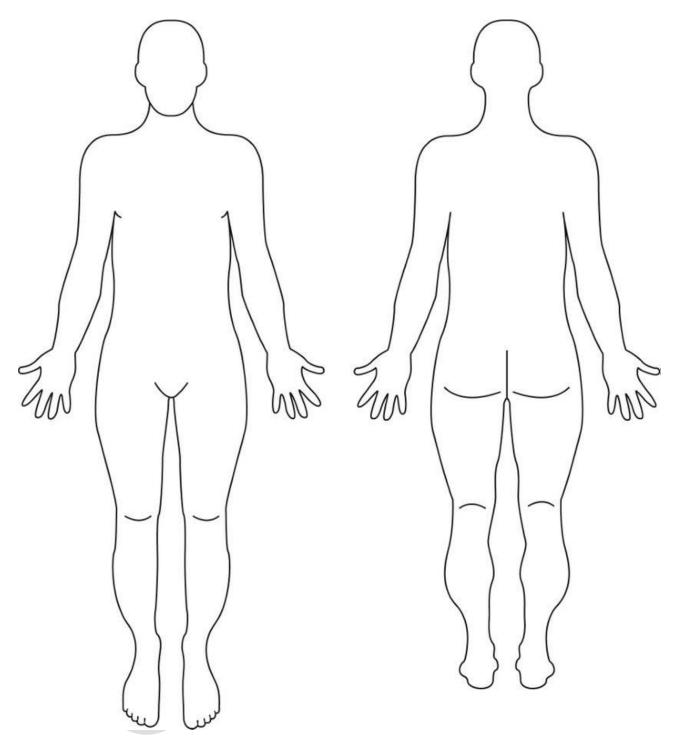
Name	Individual
Date of birth	27/10/1993
Home address	The Cottage
	Small Town
Next of kin	Wife
Name of GP	Dr Smith
Social history	Lives with wife and son
Occupation	Finance manager
Smoking	Smoker - 10 per day
Alcohol	14 units per week
Exercise	Sedentary lifestyle
Diet	Eats a lot of high fat food
Children	1 son – 2 years old
Medical history	Psoriasis from childhood
Mental health status	Good – no concerns
Medication	N/A
Allergies	N/A

# Item E: photograph of patient's psoriasis





# Item F: body map



This practical activity scenario requires you to:

OPA7: Provide the appropriate care to reduce the risk of pressure ulcers developing or deteriorating and record interventions.

You have up to 5 minutes to carefully read through the following scenario and familiarise yourself with the station.

The total amount of time available for this practical activity scenario, including the 5 minutes reading time, is 30 minutes.

### Brief

A 59-year-old patient with a diagnosis of multiple sclerosis has been admitted to his local hospital with a suspected urinary tract infection. The patient has difficulties with speech and speaks slowly.

The patient is bedbound and requires assistance with pressure area care.

### Task

Using information from the moving and handling risk assessment (Item H) turn the patient in bed, providing instructions to the healthcare assistant on how they can assist you.

Complete the daily care notes document (Item G) with all relevant information.

[16 marks]

Plus marks for underpinning skills – person-centred care and service frameworks, communication and health and safety.

### Supporting information

This practical activity scenario involves role play. A member of staff will play the role of a healthcare assistant who can assist with the turning of the patient. The patient will be played by a manikin. An additional member of staff will communicate for the manikin.

#### Resources

You will be provided with the daily care notes document (Item G) and the patient's moving and handling risk assessment (Item H).

#### Equipment

You have access to the following equipment:

- a manikin
- a hospital bed
- slide sheets
- pillows
- PPE: gloves, apron

• handwashing equipment

#### Performance outcomes (POs)

This practical activity scenario assesses:

OPA7: Provide the appropriate care to reduce the risk of pressure ulcers developing or deteriorating and record interventions.

# Item G: daily care notes

	Daily log Patient: Individual DOB: 05/01/1964		
Date	Time	Actions taken	Signatures

# Item H: moving and handling risk assessment

Person's Name: Individual

Address: 26 Oak Street

Date of Birth: 05.1.1964

Weight: 73 (kgs)

Independent - no further action required: 

Stature: x Tall 
Medium 
Short

Safer Handling Plan			
Task	No. of staff	Equipment	Method/Notes
Turning in bed	2	Slide sheets	To alternate positions and for a pillow to be placed in-between the knees to prevent pressure sores
Moving up/down the bed	2	Slide sheets/hoist if appropriate	To alternate positions and for a pillow to be placed in-between the knees to prevent pressure sores
Sitting up in bed	1/2	Hospital bed mechanism or slide sheets if	Pillow to be placed between the patient's knees
		appropriate	Collar cushion to be used to support the patient's neck
In and out of bed	2	Hoist	Hoist sling in patient's bedside cabinet (check date for replacement)
Transfer bed to trolley	2	Hoist	Hoist sling in patient's bedside cabinet (check date for replacement)
Transfer bed to chair	2	Hoist	Hoist sling in patient's bedside cabinet (check date for replacement)
Transfer chair to chair	2	Hoist	Hoist sling in patient's bedside cabinet (check date for replacement)
Repositioning in chair	2	Slide sheets/hoist	Clinical judgement needed for appropriate equipment for the reposition needed
Transfer to standing	N/A	N/A	Patient unable to stand
Toileting	2	Hoist	Hoist sling in patient's bedside cabinet (check date for replacement) Hoist onto commode
Bathing/washing	2	Slide sheets/hoist	Clinical judgement needed for appropriate equipment for the reposition needed

This practical activity scenario requires you to:

OPA3: Perform the sequence to steps for basic life support (BLS).

You have up to 5 minutes to carefully read through the following scenario and familiarise yourself with the station.

The total amount of time available for this practical activity scenario, including the 5 minutes reading time, is 20 minutes.

### Brief

As part of a care home's mandatory training for new staff, they require staff to undertake basic life support (BLS) training.

You have attended this training as a new member of staff and have been asked by the care home manager to demonstrate your knowledge and skills of basic life support (BLS).

### Task

Demonstrate the sequence of steps for basic life support (BLS) on the manikin.

Verbally explain each step to the care home manger.

[16 marks]

Plus marks for underpinning skills - person-centred care and service frameworks and communication.

### Supporting information

This practical activity scenario involves role play. A member of staff will play the role of the care home manager.

#### Equipment

You have access to the following equipment:

- PPE: gloves, apron
- a manikin (CPR)
- cleaning wipes
- handwashing equipment

#### Performance outcomes (POs)

This practical activity scenario assesses:

OPA3: Perform the sequence to steps for basic life support (BLS).

# **Document information**

Copyright in this document belongs to, and is used under licence from, the Institute for Apprenticeships and Technical Education, © 2023.

'T-LEVELS' is a registered trade mark of the Department for Education.

'T Level' is a registered trade mark of the Institute for Apprenticeships and Technical Education.

The T Level Technical Qualification is a qualification approved and managed by the Institute for Apprenticeships and Technical Education. NCFE is currently authorised by the Institute to develop and deliver the T Level Technical Qualification in Health.

'Institute for Apprenticeships & Technical Education' and logo are registered trade marks of the Institute for Apprenticeships and Technical Education.

Owner: Head of Assessment Design

# **Change History Record**

Version	Description of change	Approval	Date of Issue
v1.0	Additional sample material		01 September 2023
v1.1	Sample added as a watermark	November 2023	20 November 2023